## Triage Vitals Signs Dashboard (TVSD)

User guide / Reference manual





This project has received funding from the European Union's Horizon 2020 research and innovation programme under Grant Agreement No. 101021957

The material presented and views expressed here are the responsibility of the author(s) only. The EU Commission takes no responsibility for any use made of the information set out.

## Table of Contents

Introduction	2
Triage Vitals Sign Dashboard (TVSD)	



## Introduction

The Triage and Vital Signs Dashboard is a web application running on desktop computers or tablets (for optimizing information visualization) able to visualize information collected by TVSA in a user-friendly and Geographic Information System (GIS)-based UI. The corresponding cloud-based (or locally deployed) services integrate a database with the information collected and distributed by TVSA. The dashboard provides detailed information about each casualty and/or aggregated data and statistics in order to support decision-making. Remote operators can also have access to the application.

## Triage Vitals Sign Dashboard (TVSD)

The main view of the TVSD is split between a victim list providing the triage status, id and current disposition of each victim and a victim details section where information on the victim selected from the list is displayed (Figure 1 - Figure 4). The page is separated into the following sections:

- 1. Incident and location selection;
- 2. Operational info (incident, location, time);
- 3. Language selection and user information/logout/admin option;
- 4. Victim list:
- 5. Victim critical information (ID, responsiveness, contamination and pregnancy indicators, chief complaint, sex, age, current disposition and Glasgow comma scale);
- 6. Vitals (pulse oximetry, pulse rate, blood pressure, respiratory rate, skin temperature, heart rate variability);
- 7. Injuries:
- 8. Interventions:
- 9. Medication:
- 10. Allergies and medication history;
- 11. Timeline:
- 12. Map view;
- 13. Photographs;
- 14. Non-critical victim info (name, surname, etc.).



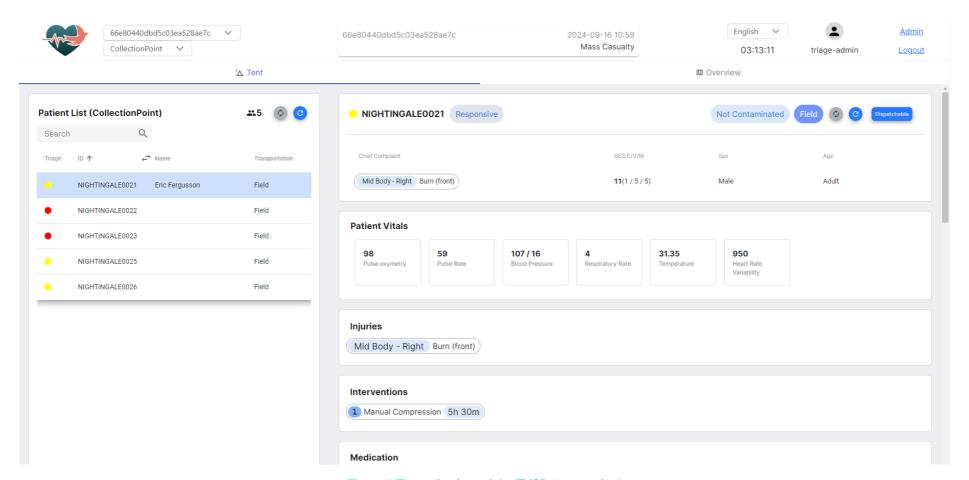


Figure 1 The main view of the TVSD (top section)



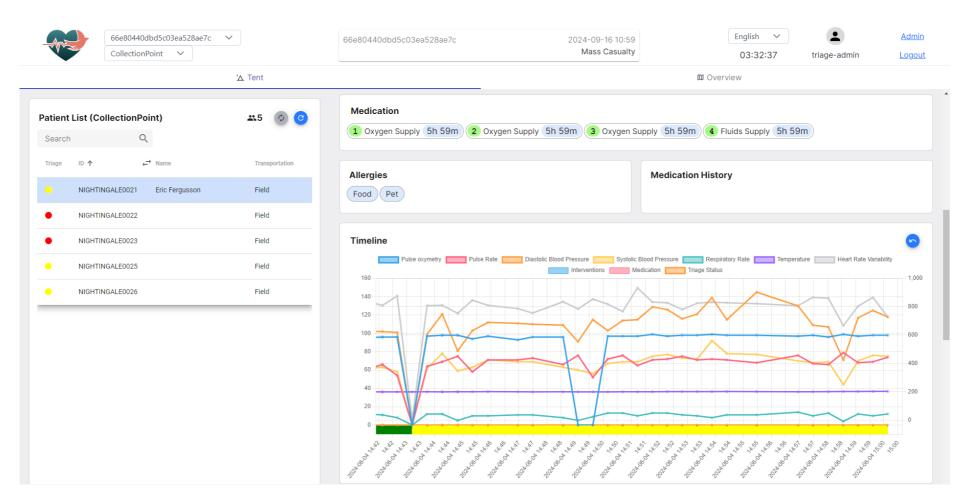


Figure 2 The main view of TVSD (middle section)



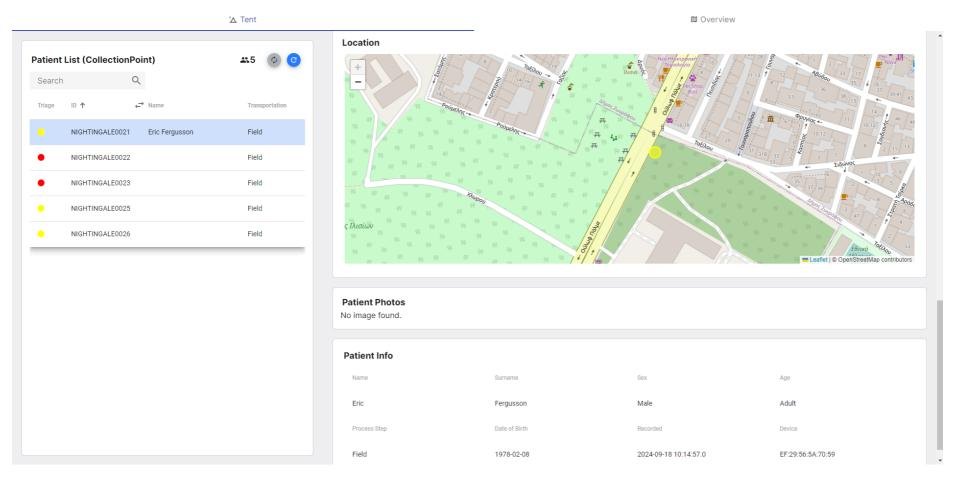


Figure 3 The main view of TVSD (bottom section)



The overview tab offers general information about the incident, visualizes all victims on the map, and displays statistics (Figure 4).

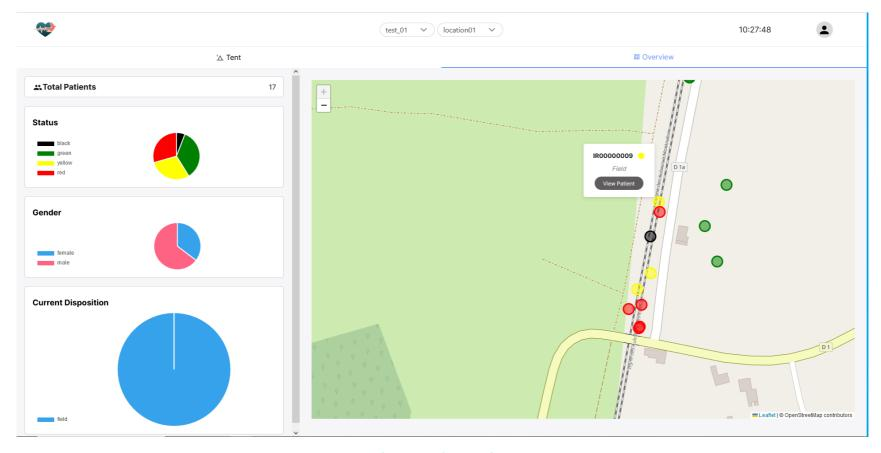


Figure 4 TVSD overview

